

#### \*THESE FIELDS ARE REQUIRED

### **KITCHEN/BATH** DESIGN GUIDE

**01** TELL US ABOUT THIS PROJECT

**KITCHEN REMODEL** 

**BATHROOM REMODEL** 

**GARAGE CABINETS** 

**OTHERS** 

**PROJECT NAME:** 

**02** CABINET STYLE

**FRAMELESS CABINET** 

FACE FRAME CABINET

**COLOR NAME/CODE:** IT'S OKAY IF YOU DON'T KNOW WHAT COLOR YOU WANT FOR NOW. BUT IF YOU DO, PLEASE WRITE THE COLOR NAME AND CODE BELOW.

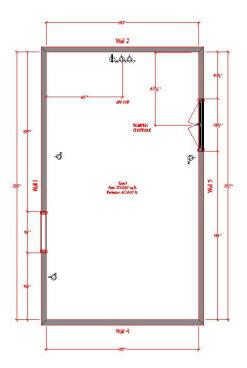
### **03** DESIGN WISH LIST

LAZY SUSAN	ISLAND	DOUBLE OVEN	
BASE BLIND CORNER	PENINSULA	СООКТОР	
FARMER OR APRON SINK	SPICE RACK	UNDER CABINET RANGE HOOD	
TRASH PULL OUT CABINET	BASE MICROWAVE	FREE STANDING HOOD	
DISHWASHER	FULL HEIGHT DOORS	MICROWAVE VENT/HOOD COMBO	
DRAWERS	GLASS DOOR	OPEN SHELVES	

### **04** WALL MEASUREMENTS

MEASURE EACH WALL IN YOUR SPACE THAT WILL NEED CABINETS AND RECORD THOSE MEASUREMENTS IN INCHES(").

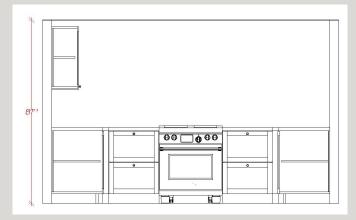
IF YOU ARE EXTENDING, SHRINKING, OR REMOVING A WALL, PLEASE INDICATE IT IN THE FLOOR PLAN.





#### **CEILING HEIGHT**

ACCURATE CEILING HEIGHT MEASUREMENTS ARE VERY IMPORTANT TO DETERMINE THE WALL CABINET'S HEIGHT AND WHAT SIZE CROWN MOULDING FITS.



**TIP:** PLEASE INCLUDE THE SIZE OF THE SOFFIT IN THE FLOOR PLAN AND IF YOU ARE INTENDING TO REMOVE IT.

MEASURE THE CEILING HEIGHT IN EACH WALL AND RECORD THE SHORTEST DIMENSION.

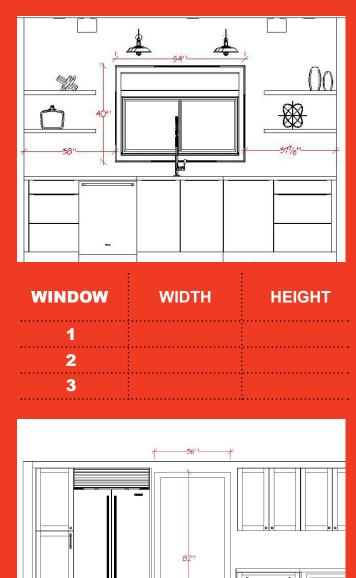
# 05


#### **DOORS, WINDOWS, WALL OPENINGS**

INDICATE THE SIZE AND EXACT LOCATION OF THE WINDOW, DOORS AND WALL CUT OUTS.

NOTE WHICH WINDOW HAS THE SINK UNDERNEATH. MOST OF THE TIME, SINK IS CENTERED UNDER THE WINDOW.

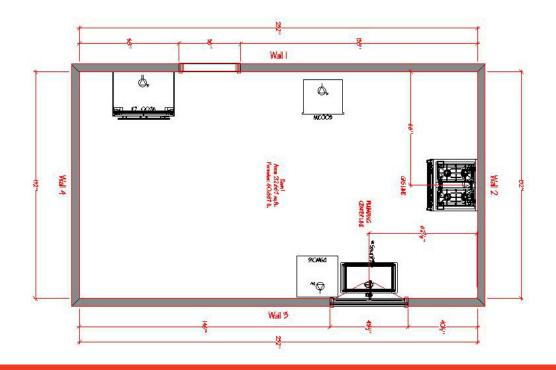
**TIP:** INCLUDE THE TRIM/CASING IN THE DIMENSIONS WHEN MEASURING DOORS, WINDOWS, AND WALL OPENINGS. IN SOME CASES, WE MAY NEED THE DISTANCE OF THE WINDOW FROM THE FLOOR.





### 07 obstacles

PUT THE EXACT LOCATION OF OBSTACLES SUCH AS PIPES, VENTS, ELECTRICAL OUTLETS, WATER HEATER, COLUMNS, POSTS, AND ANYTHING THAT WE HAVE TO TAKE INTO CONSIDERATION IN THE DESIGN. IF YOU ARE DOING A COMPLETE REMODEL AND WOULD BE RELOCATING OR REMOVING THESE OBSTACLES, YOU DON'T HAVE TO INDICATE THESE OBSTACLES.



## 80

#### APPLIANCES

LIST DOWN THE MODEL, WIDTH, DEPTH AND HEIGHT OF THE APPLIANCES, WE CAN PROPERLY ACCOMMODATE THEM IN THE DESIGN.

APPLIANCE	BRAND/MODEL	WIDTH	DEPTH	HEIGHT
FRIDGE				
RANGE				
СООКТОР				
OVEN				
HOOD				
MICROWAVE				
DISHWASHER				
OTHER				

### **09** The floor plan

NOW THAT YOU'VE READ ALL THE DETAIL WE NEED TO DESIGN YOUR KITCHEN. IT'S TIME FOR YOU TO MEASURE YOUR KITCHEN AND SKETCH IT HERE OR ON A BLANK SHEET OF PAPER. DON'T FORGET THE WALL MEASUREMENTS, DOOR, WINDOWS, WALL OPENINGS, CEILING HEIGHT, SOFFIT, AND ANY OBSTACLES.

PLEASE SAVE AND EMAIL THIS FORM TO sayhi@hausideas.com TOGETHER WITH PHOTOS OF YOUR CURRENT KITCHEN, SOME DESIGN INSPIRATIONS, AND WE'LL HELP PUT TOGETHER YOUR DREAM KITCHEN.